# LOW CURRENT PHOTOELECTRIC BEAM SENSOR

PXB-100SW







# This is extremely low current consumption Quad beam sensor No wiring will be required with solar panel unit (BA-6SLA)



# **DOUBLE MODULATION**

Double modulated beams are designed to distinguish the external lights. It increases the reliability in the outdoor security system.



#### **WIDE BEAM**

WIDE The pitch between upper and lower beam is widened more than old models. False alarm by birds and falling leaves reduces drastically.



#### **QUAD HIGH POWER BEAM**

The beam power is 100 times of the minimum requirement. The beam distance is 10 times of the described specification. This high power beam also realizes the reliability against the harsh conditions like fog, snow, heavy rain.



### LOW CURRENT CONSUMPTION

50% less than remaining models. The battery size may reduce, wiring diameter may lessen, installation cost may decrease.



RoHS adapted – Environment friendly. Free from Lead, Mercury, Cadmium, Hexavalent chromium, brominated biphenyl, Polybrominated diphenyl ether.



### **INSECT/WATER PREVENT**

Anti-insect bushing and special gasket enable IP65 rated tight housing. Polybrominated biphenyl, Polybrominated diphenyl



#### **ANTI-BIRD SPIKE**

Keeps birds and small animals away from the sensor, helping to reduce false alarms.



# **DRIP-PROOF HOUSING**

Prevents rain and snow from streaming down the front side of housing, helping to avoid false alarm.



#### **DUAL RING SIGHT**

Enables better and clear view for easy beam alignment.



# TARGET COLOR

The vivid color of the internal structure can be recognized easily from the far end in the beam alignment procedure. The color differs between a transmitter and a receiver which helps easy installation and checking.



# **INCREASED ANGLE ADJUSTMENT ALLOWANCE**

Vertically ±20° compared with previous version. It may adapt to the slope installation flexibly.



#### SOLAR BATTERY CORRESPONDENCE

It can be used with solar battery unit in a site without a power supply. It becomes possible to install without wiring work.



### **WIRELESS ALIGNMENT CHECKER**

Enables easy and accurate beam alignment. (Sold separately)

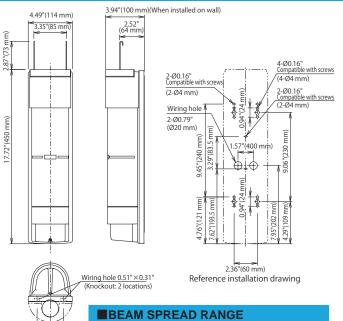


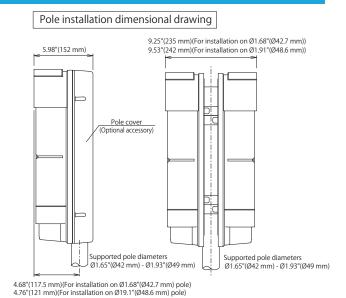
#### LIGHTNING PROTECTION

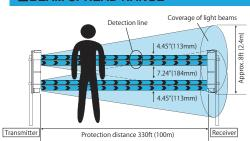
Minimize the damage by the induced surge through wirings. It may stand 10000V under normal mode, 15000V under common mode.

# LOW CURRENT PHOTOELECTRIC BEAM SENSOR

### ■EXTERNAL DIMENSIONS Unit: inch (mm)

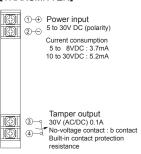






#### ■ 端子配列図

### [TRANSMITTER]



### [RECEIVER]

(3) (3) (3) (4) (3) (3)	1)-++ 2)-(-) 3)° 4)-9 (6)-9	Power input 5 to 30V DC (polarity) Alarm output 30V (AC/DC) 1A (Resi No-voltage relay conta Built-in contact protect Environmental out 30V (AC/DC) 1A (Resi	ct : N.C/N.O swithable ion resistance		
		No-voltage relay contact : N.C/N.O swithable Built-in contact protection resistance			
(B)	(7)—0 (8)—0	Tamper output 30V (AC/DC) 0.1A No-voltage contact : b Built-in contact protect			

### **■WIRING DISTANCE BETWEEN SENSOR AND POWE SUPPLR**

wire size voltage	DC6V	DC12V	DC24V
AWG 20 (Dia,0.8mm)	2100ft.( 640m)	12500ft. (3810m)	34000ft.(10400m)
AWG 18 (Dia,1.0mm)	3300ft.(1000m)	20000ft. (6000m)	53000ft.(16000m)
AWG 17 (Dia,1.1mm)	4000ft.(1200m)	23500ft. (7160m)	26500ft.(19800m)
AWG 16 (Dia,1.25 mm)	5100ft.(1550m)	30500ft. (9300m)	84000ft.(25600m)
AWG 15 (Dia,1.4mm)	6400ft.(1950m)	38000ft.(11600m)	105000ft.(32000m)
AWG 14 (Dia,1.6mm)	8400ft.(2560m)	50000ft.(15200m)	135000ft.(40000m)

<sup>%</sup> When 2 or more units are connected, the wiring distance is calculated as follows : [Above value/number of units]

#### **■**SPECIFICATIONS

Model	PXB-1	nnsw	
Detection system	Near infrared pulsed beam interruption system		
Detection system	(TR-RE 4 beam simultaneous interruption)		
Infrared beam	Double modulation pulsed beam by LED		
Protection distance	Outdoor 330' (100 m) or less		
Max. arrival distance	3300' (1000 m)		
Response time	0.05 sec. to 0.7 sec. (Variable at pot)		
Power supply	5 to 12VDC (polarity)		
O	5 to 8VDC	10 to 30VDC	
Current consumption **1 (During armed)	Transmitter Max: 3.7mA *1 Max: 8.2mA *2	Transmitter Max: 5.2mA *1 Max: 9.4mA *2	
※2 (During beam alignment)	Receiver Max: 2.3mA *1 Max: 10.0mA *2	Receiver Max: 3.1mA *1 Max: 10.7mA *2	
Alarm output	Dry contact relay output form N.C/N.O swithable Contact action: Interruption time (Min.2sec.) Contact capacity: 30V (AC/DC) €€ A (resistive load) Protective resistor		
Environmental output	Dry contact relay output form N.C/N.O swithable Action : Activated when weather condition gets worse Contact capacity : 30V (AC/DC) €€€ (resistive load) Protective resistor		
Tamper output	Dry contact relay (N.C.) Action: Activated when cover is detached Contact capacity: 30V (AC/DC) 0.1A (resistive load) Protective resistor		
Alarm LED	Red LED (Receiver) ON:	when an alarm is initiated	
Attenuation LED	Red LED (Receiver) ON :	when beam is attenuated	
Ambient temperature range	–31°F to+151°F	(-35°C to+66°C)	
Beam adjustment	Horizontal: ±90°, Vertical: ± 20°		
Functions	Modulated beam frequency selection, Tone indicator, Environmental module, Beam power selection, Transmitting power adjutment, Alarm output selection, Environmental output selection, Monitor jack, Tamper Response time adjustment, Upper/Lower beam switch Wireless checker		
Mounting positions	Outdoor, Indoor		
IP rating	65		
Wiring	Terminals		
Weight	Transmitter : 52.5oz (1500g)	Receiver : 54.3oz (1550g)	
Appearance	PC resin (wine red)		

Please note: This sensor is designed to detect intrusion and to initiate an alarm; it is not a burglary or a crime preventing device.

TAKEX is not responsible for damage, injury or losses caused by accident, theft, Acts of God (including inductive surge by lightning), abuse, misuse, abnormal usage, faulty installation or improper maintenance.

# **TAKEX**

#### In Japan

**Takenaka Engineering Co.,Ltd.** 83-1, Gojo-sotokan, Higashino, Yamashina-ku, Kyoto 607-8156, Japan

Tel: 81-75-501-6651 Fax: 81-75-593-3816 http://www.takex-eng.co.jp/ In the U.S.

Takex America Inc.

3350 Montgomery Drive Santa Clara, CA 95054 U.S.A

Tel: 408-747-0100 Fax: 408-734-1100 http://www.takex.com

# In Australia

Takex America Inc.

4/15 Howleys Road, Notting Hill,

Tel: +61(03)9544-2477 Fax: +61(03)9543-2342

#### In the U.K.

Takex Europe Ltd.

Takex House, Aviary Court, Wade Road, Basingstoke, Hampshire. RG24 8PE, U.K. Tel: (+44) 01256-475555

Tel: (+44) 01256-475555 Fax: (+44) 01256-466268 http://www.takexeurope.com