

SECURITY<SENSOR>

PHOTOELECTRIC BEAM SENSOR

The award of the Director General of Japanese Technological Agency

 PXB- 50HF
 OUTDOOR 165ft (50m)

 PXB-100HF
 OUTDOOR 330ft (100m)

 PXB-200HF
 OUTDOOR 660ft (200m)





The Choice of Professionals

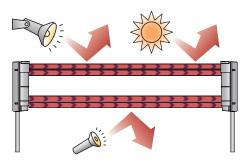
Photoelectric Beam Sensors that combine stability and reliability

PXB- 50HF OUTDOOR 165ft (50m) **PXB-100HF** OUTDOOR 330ft (100m) **PXB-200HF** OUTDOOR 660ft (200m)

High Performance with Reliability and Stability

DOUBLE MODULATION

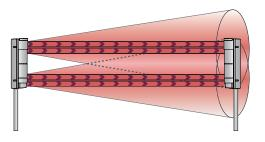
Double modulated beams are designed to distinguish the external lights. It increases the reliability in the outdoor security system. (50,000 lux light immunity)





QUAD HIGH POWER BEAM

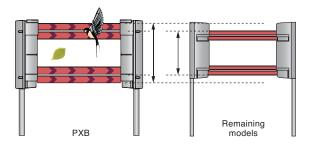
The beam power is 100 times of the minimum requirement. The beam distance is 10 times of the described specification. This high power beam maintains the ability to operate reliably in inclement weather.





WIDE BEAM

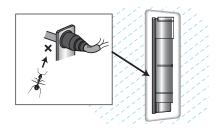
The pitch between upper and lower beam is wider than previous models; drastically reducing False alarms initiated by birds and falling leaves.





IP65 HIGHEST RATING IN THE INDUSTRY

Water tight bushings and seals maintain device integrity from water, insects, and dust; further inclusion of a breathable membrane prevents internal condensation from affecting performance.







ANTI-BIRD SPIKE

Keeps birds and small animals from roosting on the sensor, maintaining a clear detection path for increased reliability.



DRIP-PROOF HOUSING

Channels the elements (rain and snow melt) away from the optical surfaces of the sensor, avoiding false alarms caused by beam attenuation.

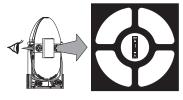


Enhanced features for faster and simpler Installations



ADVANCED RETICLE SIGHTING SYSTEM

Enables a faster and easier alignment process.





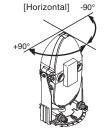
TARGET COLOR

Structure colors are tuned to the Peak Wavelengths of the Human Eye Response (Photopic eye response), to be easily targeted in the beam alignment process.



INCREASED VERTICAL ANGLE ADJUSTMENT The horizontal is still ±90°

±20° Better accommodates alignment on uneven terrain, when compared to existing models (±10°).










BI-DIRECTIONAL WIRELESS ALIGNMENT CHECKER One person can accomplish

system alignment in a fraction of the time; for dramatic savings on labor costs. (sold separately)

Bi-Directional communication distance is max 200m.



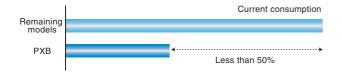


Designed for environmental adjustment



LOW CURRENT CONSUMPTION

50% reduction in current consumption allows cost savings upfront (by reducing the required wire gauge on installation), and continues the savings for years to come with lower electrical consumption.





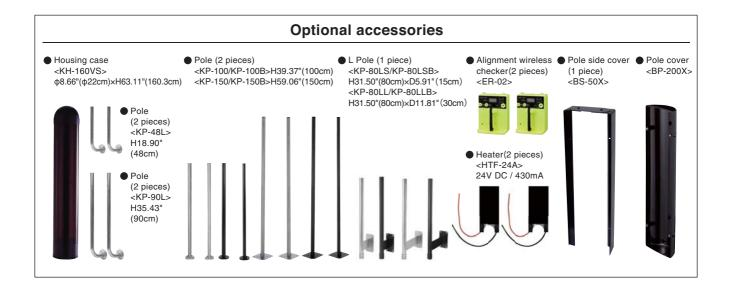
ECO-FRIENDLY

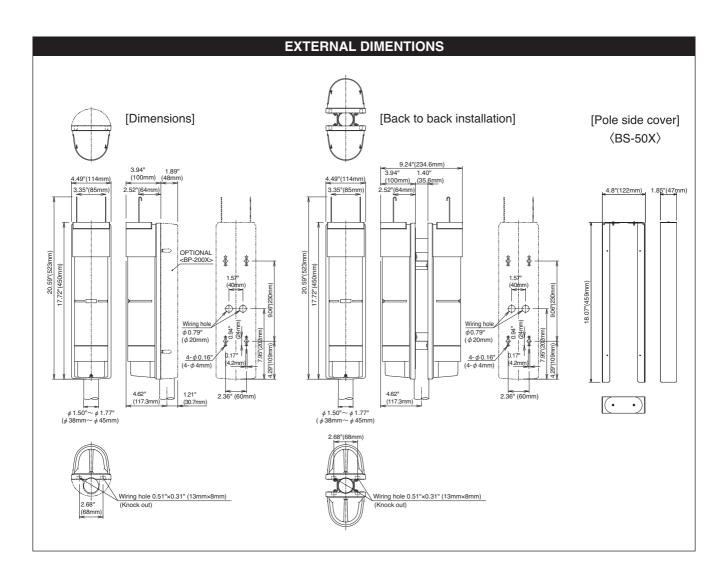
RoHS certified compliant: free from Lead, Mercury, Cadmium, Hexavalent Chromium, Polybrominated biphenyl, and Polybrominated biphenyl ether.



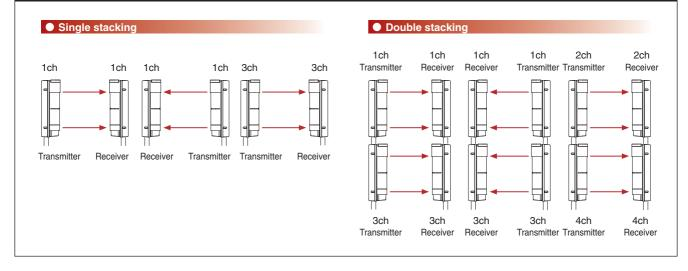
LIGHTENING PROTECTION

Maximum Lightening induced surge protection to 10,000VDC (normal mode) and 15,000VDC (common mode).



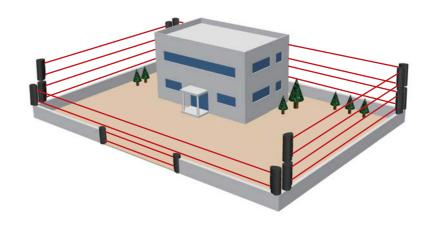


SYSTEM OPERATION



[Installation example]

Photoelectric Beam perimeter protection offers the most reliable and cost effective method of protecting critical infrastructure and valuable property.



Model	PXB-50HF	PXB-100HF	PXB-200HF
Detection system	Near infrared pulsed beam interruption system (TR-RE 4 beam simultaneous interruption)		
Infrared beam	Double Modulation LED pulse train		
Protection distance	Outdoor 165' (50m) or less	Outdoor 330' (100m) or less	Outdoor 660' (200m) or less
Max. arrival distance	1650' (500m)	3300' (1000m)	6600' (2000m)
Response time	0.05sec. to 0.7sec. (Variable at pot)		
Power supply	12 to 30V DC (Non-polarity)		
Current consumption	30mA or less	32mA or less	34mA or less
Alarm output	Dry contact relay output form C Contact action : Interruption time(Min.2sec.) Contact capacity : 30V (AC/DC) 0.25 A (resistive load) Protective resistor		
Environmental output	Dry contact relay output form C Action : Activated when weather condition gets worse Contact capacity : 30V (AC/DC) 0.25 A (resistive load) Protective resistor		
Tamper output	Dry contact relay (N.C.) Action : Activated when cover is detached Contact capacity : 30V (AC/DC) 0.1A (resistive load) Protective resistor		
Alarm LED	Red LED (Receiver) ON : when an alarm is initiated		
Attenuation LED	Red LED (Receiver) ON : when beam is attenuated		
Ambient temperature range	-31°F to+151°F (-35°C to+66°C)		
Beam adjustment	Horizontal : ±90°, Vertical : ± 20°		
Functions	Modulated beam frequency selection, Tone indicator, Environmental module Beam power selection, Transmitting power adjutment, Alarm memory indication, Programmed AGC, Auto-gain lock function, Monitor jack, Tamper, Response time adjustment, Upper / Lower beam switch, Wireless Alignment Checker connecting function		
Mounting positions	Outdoor,Indoor		
Wiring	Terminals		
Weight	Transmitter : 49oz (1400g) Receiver : 51.5oz (1470g)		
Appearance	PC resin (wine red)		
Accessory	Pole attachment, Anti-Bird spike, Screws, Instruction manual		

Please Note : This sensor is designed to detect intrusion and to initiate an alarm; it is not a burglary-preventing device. TAKEX is not responsible for damage, injury or losses caused by accident, theft, Acts of God (including inductive surge by lightning), abuse, misuse, abnormal usage, faulty installation or improper maintenance.



In Japan

Takenaka Engineering Co., Ltd. 83-1, Gojo-sotokan, Higashino, Yamashina-ku, Kyoto 607-8156, Japan Tel : 81-75-501-6651 Fax : 81-75-593-3816 http://www.takex-eng.co.jp/ In the U.S.

 Takex America Inc.

 3350 Montgomery Drive,

 Santa Clara,

 CA 95054, U.S.A.

 Tel : 408-734-100

 Fax : 408-734-1100

 http://www.takex.com

In Australia

Takex America Inc. Unit 16/35 Garden Road, Clayton 3168 Victoria, Australia Tel : 03-9546-0533 Fax : 03-9547-9450 Takex America Inc. Brisbane office : 1/50 Logan Road,Woolloongabba Queensland 4102, Australia Tel : 07-3891-3344 Fax : 07-3891-3355

In the U.K.

Takex Europe Ltd. Takex House, Aviary Court, Wade Road, Basingstoke, Hampshire, RG24 8PE, U.K. Tel: (+44)01256-475555 Fax: (+44)01256-466268 http://www.takexeurope.com